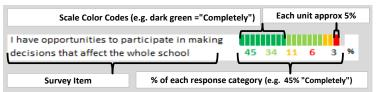
MY VOICE, MY SCHOOL Parent/Guardian Survey 2014 Report

HOW TO READ THIS REPORT



MEASURE SCORES

- Scores are calculated by aggregating the response items in that measure, giving more weight to those reponse items that are harder to agree with.
- · Because schools are compared to other schools in the district, performance may be labeled "weak" despite having a majority of positive responses to individual items.

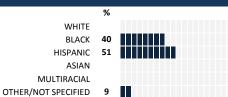
SCORE SCALE 80-100 VERY STRONG STRONG NEUTRAL WFAK 0-19 VERY WEAK

RESPONSE RATE

My School's Response Rate 55%

- Results not reported for schools with a response rate less than 30%.
- Results not reported for subgroups of less than 10; however, subgroup responses are included in school's aggregate ("All") results.
- · Response rate estimated by dividing the school's April 2014 enrollment by total number of children parents report having at the school.

SURVEYED PARENT RACE



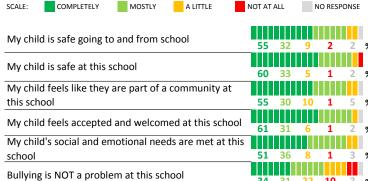
SCHOOL RECOMMENDATION

My School's Average Score

8.5

SCHOOL SAFETY

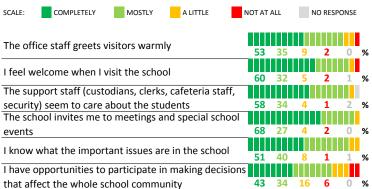
How much do you agree with the following statements about your child's school?



SCHOOL COMMUNITY

| My School's Score | 47 | NEUTRAL |
|-------------------|----|---------|
|-------------------|----|---------|

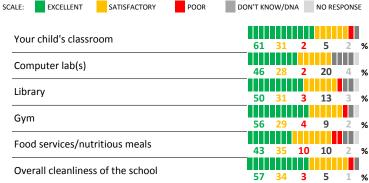
How much do you agree with the following statements about your child's school?





| My School's Score | 60 | STRONG |
|-------------------|----|--------|
|-------------------|----|--------|

How would you rate the quality of the following facilities at your school?



PARENT-TEACHER PARTNERSHIP

| My School's Score | 58 | NEUTRAL |
|-------------------|----|---------|
|-------------------|----|---------|

| How much do you agree with the following statements | abo | ut you | ır chi | ld's | | | |
|---|--------|--------|--------|---------|-------|----|-----|
| teacher? | | | | | | | |
| SCALE: COMPLETELY MOSTLY A LITTLE | NOT AT | ALL | 1 | NO RESE | ONSE | | |
| | | | | | | | |
| | | | | | | | |
| The teacher(s) respects me | 87 | 12 | 1 | 0 | 0 | % | |
| The teacher(s) does his or her best to help my child | | | | ТŤП | ПŬ | ,. | |
| learn | 82 | 16 | 1 | 0 | 0 | % | |
| The teacher(s) always has my child's best interest in | | | min | | ıŭ | /6 | |
| | 70 | 10 | | | 1 | % | |
| mind | /0 | 10 | 3 | | min | 70 | |
| I am comfortable sharing my concerns with this | | | | | TINI. | | |
| teacher(s) | 80 | 1/ | | 1 | U | % | |
| My child can learn a lot from this teacher(s) | | | | | | | |
| | 78 | 18 | 3 | 0 | 1 | % | |
| My child will be more successful as an adult because | | | | | | | S |
| of this teacher(s) | 65 | 29 | 6 | 0 | 0 | % | |
| The teacher(s) let me know what they are working | | | | | | | - 1 |
| on in class | 69 | 21 | 5 | 4 | 0 | % | c |
| The teacher(s) contacts me personally to discuss my | | | | | | | - |
| child (strengths, weaknesses) | 63 | 25 | 8 | 3 | 2 | % | - 1 |
| The teacher(s) provides suggestions for how to | | | | | | | Ξ |
| support my child in school | 70 | 23 | 5 | 2 | 0 | % | 1 |
| | | | | | | | |

ADDITIONAL ITEMS

School ID - 400115

How much do you agree with the following statements?

| SCALE: COMPLETELY MOSTLY A LITTLE | NOT AT ALL | NO RESPONSE |
|---|------------|----------------|
| I'm happy with my child's summer learning | | |
| opportunities. | 43 33 1 | 3 5 6 % |
| I feel like grading practices in this school are fair | 53 35 | 1 4 % |
| The children at this school respect the school staff | 52 35 | 2 3 % |

Network - Charter

Office of Accountability

November 2014

